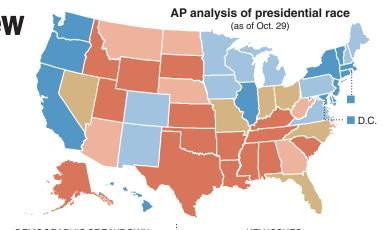
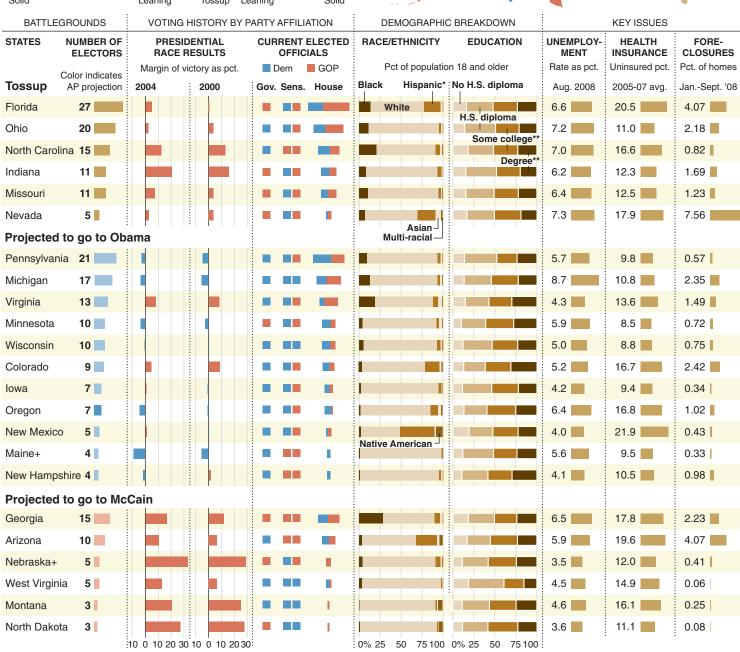
**Battlegrounds old and new shape presidential race** 

The 2008 electoral map appears to be changing from the virtually identical 2000 and 2004 presidential election result maps. Some battleground states from previous races have swayed blue, while historically solid red states are now closely contested.









+Maine and Nebraska may split electoral votes

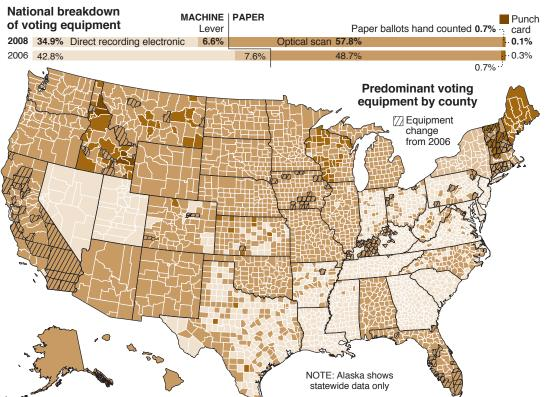
<sup>\*</sup> Any race; all other categories non-Hispanic

<sup>\*\* &</sup>quot;Some college" includes Associate's degree, "Degree" indicates Bachelor's degree and higher



# **Majority of Americans to vote on paper**

More than 125 counties have changed their voting equipment type since 2006, most of which have moved away from electronic machines. As a result, millions of Americans will encounter a new voting method on Election Day.



#### **Obama wins State Electoral votes** winner 270 needed to win McCain Not called/ Nationwide popular vote no data Obama 50.9% **OBAMA MCCAIN** McCain 47.8% Others 1.1% CHANGED PARTY from 2004 election State breakdown of electoral votes MCCAIN • PALIN **OBAMA • BIDEN** NJ NM OR AK CO GA HI IN MO NC NE: : SD TX UT···· WY CA DE FL MA MD MI MN NY OH RI VA VT AL AR KY LA MS OK DC wv. 270 electoral votes needed NUMBER OF ELECTORS Sorted alphabetically by postal code to win the presidency Seattle WA Geography of ME the popular vote COUNTY POPULAR VOTE Portland 54.7% of precincts reporting nationwide in presidential race OR ID **LEADER IN** Boston **EACH COUNTY** OBAMA MCCAIN New York OTHER 🛶 Philadelphia San Francisco NV Less than 70% | More than 70% DE of precincts reporting UT Washington, D.C. Not called/no data CA Tie/runoff **CALLED STATES** Los ELECTORAL Angeles COLLEGE VOTE ALLOCATION: All states and D.C. are winner-takes-all. except for Maine and Nebraska where two MD electoral votes go to the state winner and one goes to the winner of each congressional district Unofficial results Popular vote by Seattle as of 11:03 p.m. EST county population NOTE: Alaska results are statewide only Portland Leader in counties with more than 70 percent of precincts reporting Minneapoli Senate results Darker color indicates **COUNTY POPULATION** 2007 estimates • 50,000 100,000 San Denver Washington, D.C. Francisco 500,000 1 million NJ Los Angeles 5 million 10 million SPECIAL ELECTION: House of Representatives breakdown Voting members only 0 0 0 0 $-0 \quad 0 \quad 0 \quad 1 \quad 1 \quad 1 \quad 0 \quad 0 \quad 0 \quad 2 \quad 2 \quad 2$ 2 DEMOCRATS-..... AK DE MT ND SD VT WY HI ID ME NH RI NE NM NV UT WV AR KS MS AZ MD MN WI IN МО REPUBLICANS-0 1 0 0 0 0 0 0 0 0 0 2 0 0 1 1 3 2 0 0 2006 233 Seats 51.6% of precincts reporting 202 Seats 2008 435 total 145 Not called 178 Seats 112 Seats Senate breakdown 50% 2006 49 Seats 2 Seats 49 Seats 62.2% of precincts reporting 2008 100 total

2 Seats 7 Not called

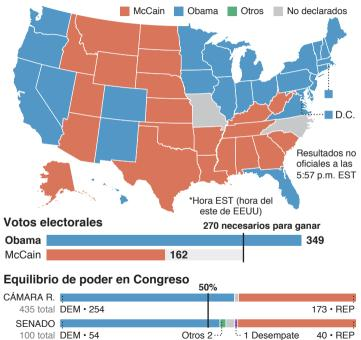
53 Seats

38 Seats



## **Obama gana las elecciones de EEUU**

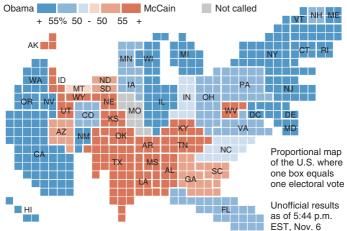
Resultados presidenciales por estados ganados

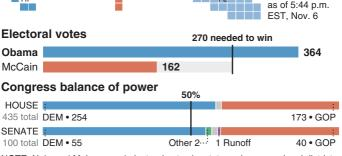




### **Obama wins two-thirds of electoral votes**

#### State winner's percentage of total vote

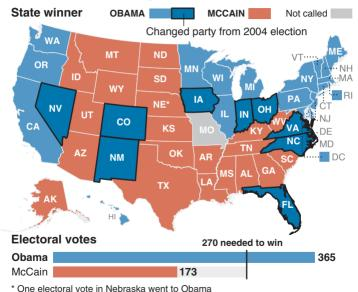




NOTE: Neb. and Maine award electoral votes by state and congressional district



# Nine states sway from red to blue

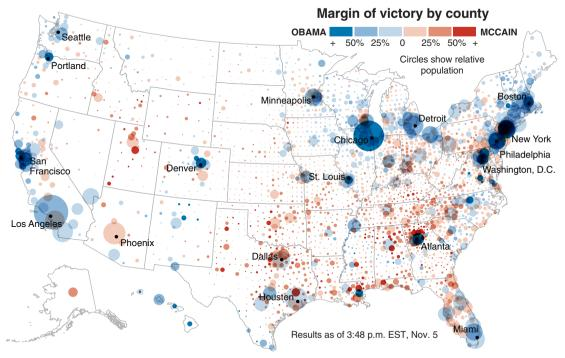


AP



# **Obama dominated vote in several major cities**

President-elect Barack Obama won more than 80 percent of the vote in more than 20 counties. These include the cities of Atlanta, Baltimore, Manhattan, Philadelphia, San Francisco, St. Louis and Washington, D.C.

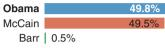


#### SAMPLE STATE GRAPHIC

#### ≅lection08

# **North Carolina**

PRESIDENT, popular vote

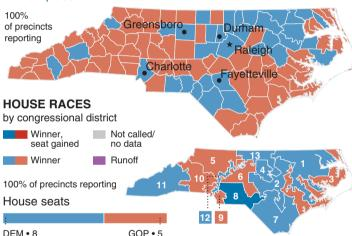


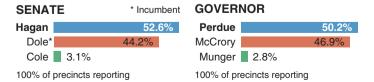
Winner gains 15 electoral votes

#### by county

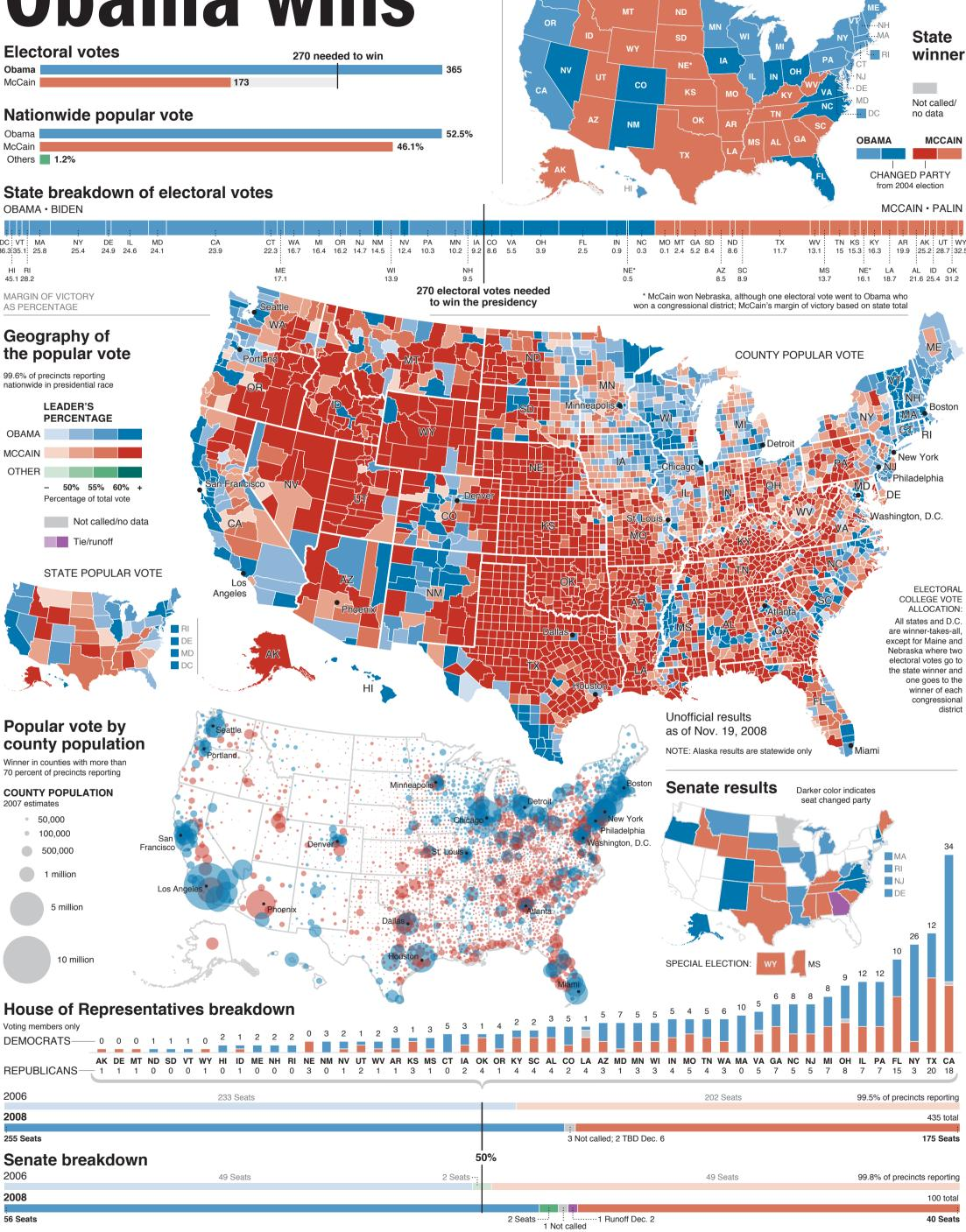
Lighter colors indicate less than 70 percent of precincts reporting

Unofficial results as of 11:25 a.m. EST





# Obama wins

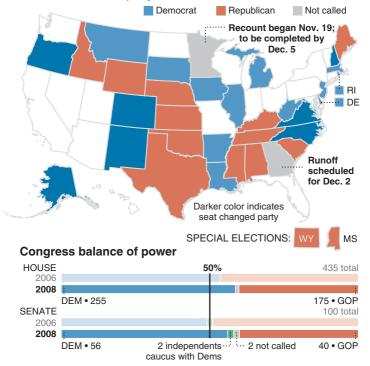




## **Dems gain at least 7 Senate seats**

Mark Begich's win over Senator Ted Stevens in Alaska puts the Democrats within two seats of a filibuster-proof 60-vote majority. Two races have yet to be decided.

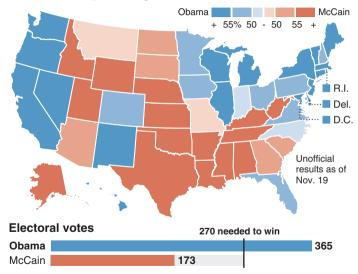
#### U.S. Senate races, party affiliation of winners





## Presidential race ties up loose ends

State winner's percentage of total vote



NOTE: One electoral vote in Nebraska went to Obama